



HOUSTY ELEGANT



HOUSTY ELEGANT

Housty Elegant Series Screw-Driving Homelift interprets elegance and 'LIFT' artistic life.







Platform Screw Drive Homelift

- European core technology with imported new-generation screw and nut drive system
- No machine room or pit required, comes with a self-contained panoramic shaft for flexible installation
- Embedded handrails and half-height background wall design for more customization possibilities









Nut&Screw Craftsmanship Drive Quality

ship High-end y Customization

h-end Extraordina <u>mization</u> Design

৫৫ An essential home decor piece for houses গ্রহ





HE Pro

Four-Sided Panoramic Model Platform Screw Drive Homelift

Enhanced version based on the standard model.

Full-view four-sided glass design Enjoy outdoor scenery to the fulles

^{GG} Combines sightseeing and lighting in one step, a true 360-degree panoramic view lift 99

Panoramic

Imported Nut& Screw 6 screw threads 30 years design life of the whole machine



USP uninterruptible power supply 24 hours "extra long standby"



HE Plus (door size 1400-1800mm)

Half-Height Door Model

Platform Screw Drive Homelift



GG Customized specifically for top floor spaces with height limitations JJ

Half-Height Door (1400-1800mm)

Imported **Nut& Screw**

6 screw threads

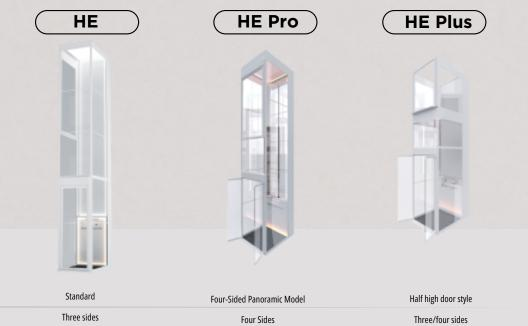




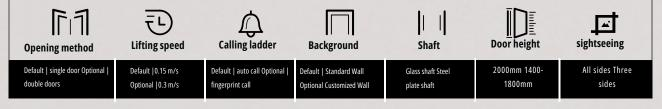
USP uninterruptible powe supply 24 hours "extra long standby



How to choose your homelift?



Name	Standard	Four-Sided Panoramic Model	Half high door style
Panoramic View	Three sides	Four Sides	Three/four sides
Speed	0.15/0.3 m/s	0.15/0.3m /s	0.15/0.3 m/s
Color	$\bigcirc \bullet \bullet \bullet \bullet \bullet \bullet \bullet$	$\bigcirc \bullet \bullet \bullet \bullet \bullet \bullet \bullet \bullet$	
Opening method	Single door/double door	Single door/double door	Single door (top floor) Double doors are optional for other floors
Call button	Standard/fingerprint/face recognition	Standard/fingerprint/face recognition	Standard/fingerprint/face recognition
Background Wall	Standard/personalized pattern	Standard/personalized pattern	Standard/personalized pattern
Equipment Panel	Steel Plate	Glass	Glass(optional)
Top light	No Panoramic View Overhead light	Overhead Light	No Top, Open Design
Door height	2000mm	2000mm	Semi-high door 1400-1800mm
Shaft Lighting	Standard light	128 RGB Colors Available	No ceiling light
Equipment Panel Glass Frame	No	Ultra-Narrow	Ultra-Narrow
Screw	invisible	visible	Visible/ invisible



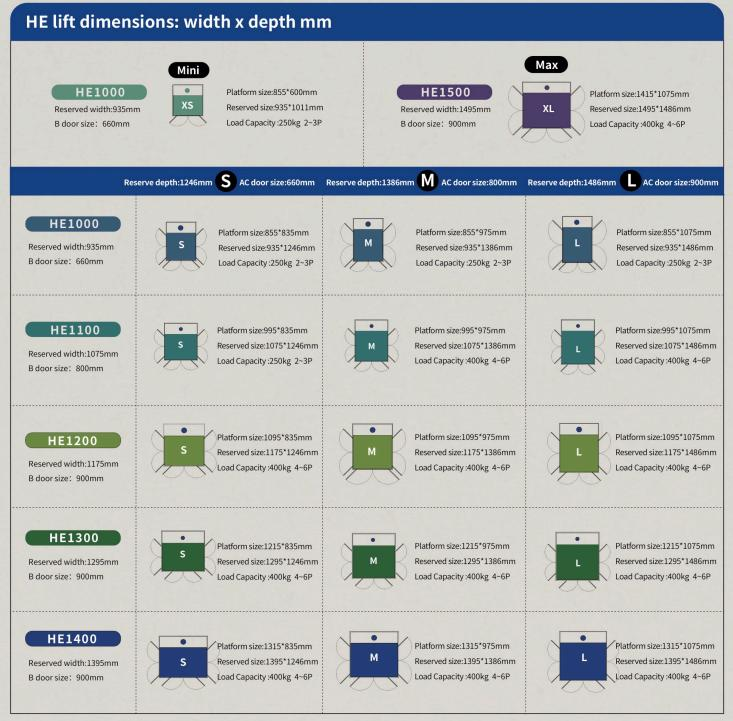
- Upgraded internal control panel, screw drive, rolling guide shoes, automatic double doors, silent brake, elevator door safety lock, etc
- Certified with EU CE, ISO9001 International Quality Management System, TÜV Rheinland, Canadian CSA certificates and other authoritative certifications.
- Meets stringent European standards EN81-41 and European Machinery Directive 2006/42/EC."

Name





SMARTLIFTS Smart Solution Smart Life



Main function configuration table

Product	Configuration description	
Drive Mode	Screw Nut Drive Control	
Control System	SSID Intelligent Control System	
Door Lock System	Electronic and Mechanical Safety Interlock	
Silent Brake System	SSG Brake System	
Rolling Guide Shoes	Silent Operation, No Lubrication	
Automatic Lubrication System	Continuous Lubrication, Extends Core Components' Lifespan	
Wireless Emergency Communication	Can Store 3 Emergency Contact Numbers, One-touch Dial	
Automatic Leveling on Power Outage	Dual Protection (Battery + Mechanical Handle)	
Touch Control External Call	Precise Control, Easy Operation	
Built-in Functions	SAFS Full Safety System, ID Intelligent Elevator Door, BASS Battery Monitoring System, OLP Overload Protection, UPS Backup Power Emergency Descent, etc.	

Product **Configuration description** Door Lock System Electronic and Mechanical Safety Interlock Emergency Brake Respond to All Emergencies Touch Panel, Precise Control, Easy Operation Control Panel Platform Safety Frame Emergency Stop on Touch Standard: 0.15m/s Optional: 0.3m/s Speed Shaft Profiles Using High Grade (6005-T5) Aerospace Aluminum Profiles Using Double-layer Laminated Explosion-proof Tempered Glass (5mm + 0.76mm + 5mm) Shaft Glass Sustainability 95% of Product Components are Recyclable Technical Standards Referencing European Standards EN81-41, European Machinery Directive 2006/42/EC

TELEPHON

02-0057916

ADD DRESS

88 AP Nakarin Bldg., 20th Floor, Room no.4, Soi Lasalle 58, Bangna-Tai, Bangna, Bangkok 10260 Tel : +66-65-098-9909 , Tel: +662-005-7916



